Silver Lake Elementary School

2023-2024 SCHOOL PERFORMANCE PLAN



Student Success Goal

70% of Silver Lake students will reach their typical growth measure by the third iReady assessment, 35% of students will reach their Stretch growth measure.

To support students to achieve this goal, we will:

- 1. i-Ready diagnostic (three times a year).
- 2. Grade level common assessments.
- 3. Data from classroom walk-through forms.

Student, Staff, and Family Partnerships Goal

During the 2023-2024 school year, we will begin holding school wide events. These events will allow parents to feel welcome, share concerns and give feedback, while supporting relationship building with other school personnel. We will utilize the 2023-24SY as a baseline year to determine attendance and success level of events and calculate a goal for the following year.

To support students and families to achieve this goal, we will:

- 1. Attendance number at events
- 2. Parent exit ticket to gauge success level of event
- 3. Encouragement/Incentivize to complete parent climate survey at end of school year.

Resources for Parents and Families

Quick Tips for Parents and Families

Get involved! Contact Chanacie Duggins for information about volunteering with our school.

Stay connected! Let the front office know if your phone number, email or home address has changed.

Know your child's teachers! We are here to support your child's learning journey.

Resource Links

Infinite Campus Parent Portal

See your child's grades, assignments, attendance information and important updates

www.washoeschools.net/ICparent

Family Resource Centers

Basic needs assistance, resource referrals, and help with accessing services like SNAP www.washoeschools.net/FRC

Care Solace

Free and confidential help to access mental health care providers in your community

www.washoeschools.net/Care

Silver Lake Elementary



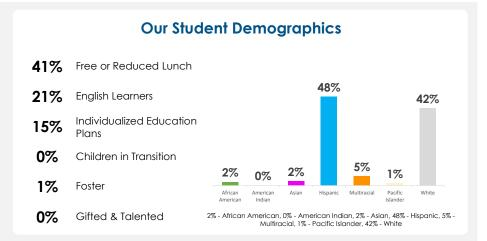


OUR WCSD PROMISE

We will know every student by NAME, STRENGTH AND NEED so they graduate prepared for the future they choose and we will deliver on this promise in partnership with our FAMILIES and COMMUNITY.

Total Enrollment

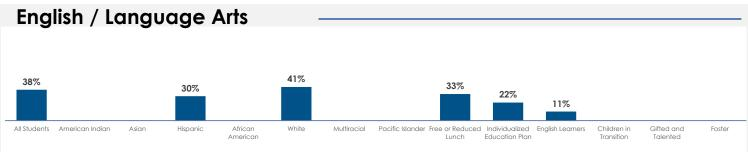
424





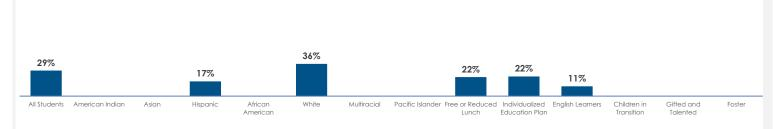
Smarter Balanced Assessment Percent Achieving 'At or Above' Standard





English / Language Arts: Percentage achieving "At or Above" standard (2022-2023): 38% - All Students, * - American Indian, * - Asian, 30% - Hispanic, * - African American, 41% - White, * - Multiracial, * - Pacific Islander, 33% - Free or Reduced Lunch, 22% - Individualized Education Plan, 11% - English Learners, * - Children in Transition, * - Gifted and Talented, * - Foster

Mathematics



Mathematics: Percentage achieving "At or Above" standard (2022-2023): 29% - All Students, * - American Indian, * - Asian, 17% - Hispanic, * - African American, 36% - White, * - Multiracial, * - Pacific Islander, 22% - Free or Reduced Lunch, 22% - Individualized Education Plan, 11% - English Learners, * - Children in Transition, * - Gifted and Talented, * - Foster



19%

Percentage of students achieving 'At or Above' Standard



23%

Percentage of students missing 10% or more of school days

Scan to see more data!



^{*} Data are intentionally left blank when the student population that makes up the data point are less than 10 (N < 10).